Sixth Assessment Report WORKING GROUP III — MITIGATION OF CLIMATE CHANGE



Short-lived climate forcers (SLCF) in the IPCC WGIII AR6: Input to the TFI 3rd Expert Meeting

Alaa Al Khourdajie, Senior Scientist, WGIII TSU

IPCC EXPERT MEETING ON SHORT-LIVED CLIMATE FORCERS, 11-14 APRIL 2022



WGIII Context

- Trends and drivers
- Co-benefits and trade offs
- Impacts on emission scenarios
- Building sector: efficient cooling
- Transport: aviation and shipping



Trends and drivers

Example of assessed SLCFs and their sources

- Aerosols, sulphur emissions or organic carbon (reduce forcing)
- Black carbon, carbon monoxide or non-methane organic compounds (NMVOC) (contribute to warming)
- These are co-emitted during combustion processes in power plants, cars, trucks, airplanes, but also during wildfires and household activities such as traditional cooking with open biomass burning.

İPCC 🎡 🐽

Trends and drivers

World Emissions based on EDGAR(1970-2015) and CEDS(1970-2019)

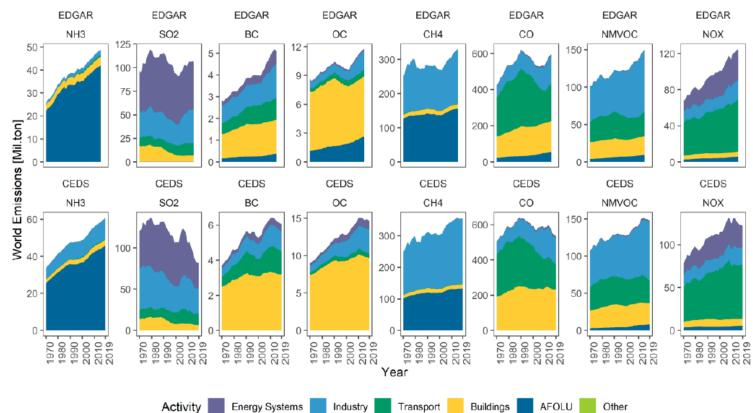


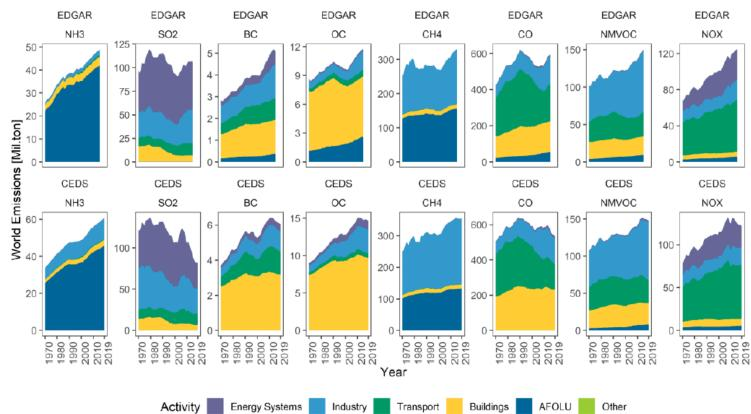
Figure 2.8 Air pollution emissions in by major sectors from CEDS (1970-2019) and EDGAR (1970-2015) inventories Source: Crippa et al., 2019a, 2018; O'Rourke et al., 2020; McDuffie et al., 2020

- Conventional air pollutants that are subject to significant emission controls in many countries include: SO2, NOx, BC and CO.
- 2015-2019, global SO2 and NOx emissions have declined, mainly due to reductions in energy systems
- Also, reductions in BC and CO
 emissions appear to have occurred over
 the same period, but trends are less
 certain (poorly quantified traditional
 biofuel use).

İPCC 🎡 💮

Trends and drivers

World Emissions based on EDGAR(1970-2015) and CEDS(1970-2019)



 Emissions of CH4, OC and NMVOC have remained relatively stable in the past five years.

OC and NMVOC may have plateaued, although there is additional uncertainty due to sources of NMVOCs that may be missing in current inventories

Figure 2.8 Air pollution emissions in by major sectors from CEDS (1970-2019) and EDGAR (1970-2015) inventories

Source: Crippa et al., 2019a, 2018; O'Rourke et al., 2020; McDuffie et al., 2020



Co-benefits and trade-offs

Co-benefits

SLCFs that contribute cooling: emission reduction thus leads to both air pollution and climate benefits.

- Reducing air-pollutants in the context of climate policies lead to substantial co-benefits of mitigation efforts
- Detrimental to human health, with estimates a total of 3.3 (1.6-4.8) million pre-mature deaths in 2010 from outdoor air pollution.

Trade-offs

SLCFs that contribute to warming: there is a possible trade-off

• As aerosol emissions are mostly associated with fossil fuel combustion, the benefits of reducing CO2 could, in the short term, be reduced as a result of lower aerosol cooling.



Emission scenarios

- As these co-emissions have implications for net warming, they are also considered in long-term emission reduction scenarios as covered in the literature
- The smaller the residual Non-CO2 warming at the point of carbon neutrality, the larger the carbon budget.
- Deep SLCF emission reductions also increase the remaining carbon budget for a specific temperature goal
- Reducing SLCF emissions is critical to meet long-term climate goals and might help reduce the rate of climate change in the short term.
 - A strong reduction in methane emissions is the most critical component in Non-CO2 mitigation to keep the Paris climate goals in reach



Building sector: efficient cooling

- Synergies (HFCs): one possible synergy between SLCF and climate change mitigation is the simultaneous improvement in energy efficiency in refrigeration and air-conditioning equipment in the building sector during the hydrofluorocarbon (HFC) phase-down, as recognised in the Kigali Amendment to the Montreal Protocol.
- The Kigali Amendment and related national and regional regulations are projected to reduce future radiative forcing from HFCs by **about half** in 2050 compared to a scenario without any HFC controls, and to reduce future global average warming in 2100 from a baseline of 0.3-0.5°C to less than 0.1°C (WMO)
- Extensive replacement of high-global warming potential (GWP) HFCs with commercially available low-GWP alternatives in refrigeration and air-conditioning equipment.



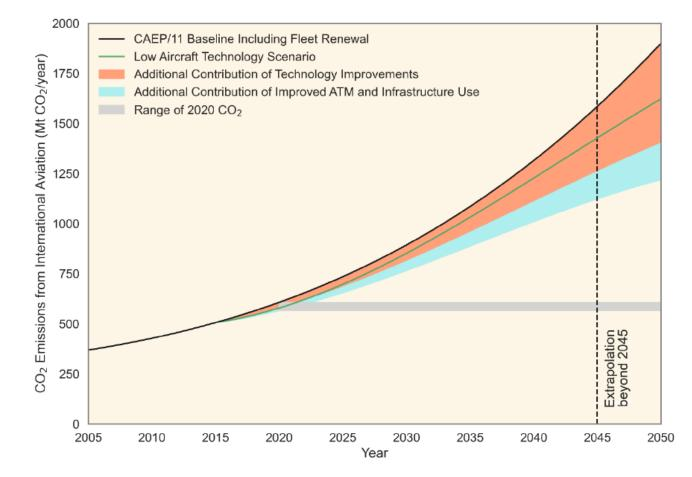
Transport: aviation

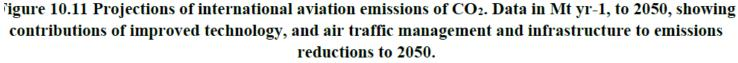
- CO2 mitigation of aviation to 'net zero' levels, requires fundamental shifts in technology, fuel types, or changes of behaviour or demand.
- In total, the net ERF from aviation's non-CO2 SLCFs is estimated to be approximately 66% of aviation's current total forcing.

Mitigation options include:

- Technology options for engine and airframe
- Operational improvements for navigation
- Alternative biofuels, synthetic fuels, and liquid Hydrogen
- Technological and operational trade-offs between CO2 and non-CO2 effects
- Modal shift to High-Speed Rail
- Market-based offsetting measures

Transport: aviation





Data from Fleming and de Lépinay (2019); projections made pre-COVID-19 global pandemic



Transport: aviation

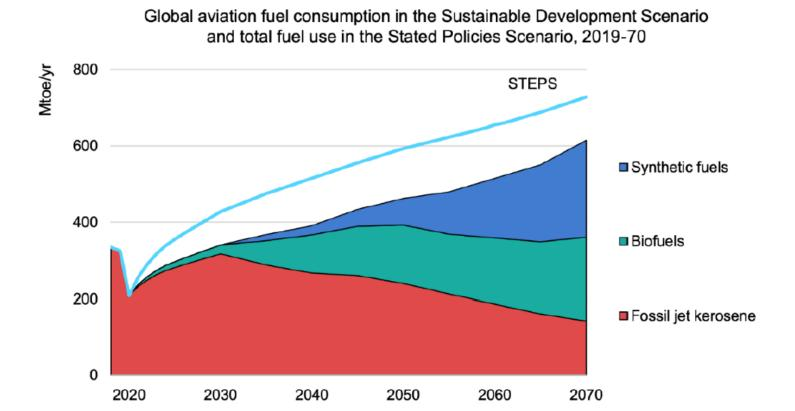


Figure 10.12 The International Energy Agency's scenario of future aviation fuel consumption for the States Policies Scenario ('STEPS') and composition of the Sustainable Development Scenario (from (IEA 2021b))



Transport: Shipping

- Emissions of SLCF from shipping not only affects the climate, but also the environment, air quality, and human health. Maritime transport has been shown to be a major contributor to coastal air quality degradation
- Furthermore, increases in sulphur deposition on the oceans has also been shown to increase the flux of CO2 from the oceans to the atmosphere

Mitigation

- Pollution control is implemented to varying degrees in the modelling of the SSP scenarios; for example, SSPs 1 and 5 assume that increasing concern for health and the environment result in more stringent air pollution policies than today.
- There is a downward trend in SO2 and NOx emissions from shipping in all the SSPs, in compliance with regulations.



Thank you

Alaa Al Khourdajie

Senior Scientist, WGIII, TSU

a.alkhourdajie@ipcc-wg3.ac.uk







in

linkedin.com/ company/ipcc

For more information: IPCC Secretariat: ipcc-sec@wmo.int IPCC Press Office: ipcc-media@wmo.int Visit ipcc.ch